

MOD 20 USER MANUAL

ACCESSORY/STRUCTURE









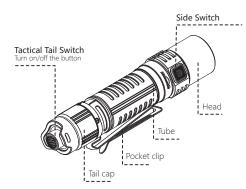
MOD 20

Flashlight Holster

Hand Lanyard

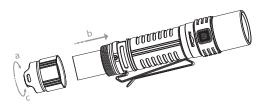
Silicon O ring

PRODUCT INTRODUCTION



- 1. CREE XP-L2 LED, Max brightness output 1100LM.
- 2. 90 CRI reveals the virtual color.
- 3. Compatible 1*18650/2*CR123A battery.
- 4. Bidirectional removable pocket clip for more applications.
- 5. IPX8 waterproof.

BATTERY INSTALLATION



- a. Unscrew the tail cap
- b. Load the battery make sure the anode end to face the head of flashlight.
- c. Screw the tail cap tightly.

Battery compatibility

BATTERY TYPE	SIZE	VOLTAGE	QTY	YES/NO	
Li-on	18650	3.6V/3.7V	1 pc	Recommend	
Disposable Lithium	CR123A	3V	2 pcs	Work	

▲ Please use 18650 battery with protective board. The end user will take full responsibilites and liabilities of any loss or accident caused by using poor quality battery or improper operation.



This flashlight is compatible with MAGICSHINE MAS-C1 charge & discharge module (excluded), which can recharge 18650 battery and work as a power bank.

BATTERY INDICATOR

When flashlight turns on, the indicator in the side switch will display for 3 seconds to indicate the battery level.







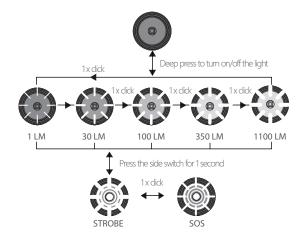




⚠ Note: Battery indication is effective only using 18650 battery, when the power is running out, the indicator will flash automatically in red till power off.

OPERATION INSTRUCTION

- 1. Soft press the tail switch to turn the light on momentrarily.
- 2. Deep press the tail switch to turn on the light, and single press the side switch to change brightness output settings, long press to divert to tactical Strobe mode, long press again to return to previous mode.



 \triangle Note: When the light is turned on again, it will return to the previously memorized mode except the Strobe and SOS modes.

LUMENS/RUN TIME

MODE	BRIGHTNESS	LOWEST	LOW	MID	HIGH	TURBO	STROBE	sos
	LUMENS	1	30	100	350	1100	1100	30
	h:min	800:00	40:00	17:40	05:20	02:10	/	/

△ Note: The above specification tested by Magicshine through its laboratory using 3500mAh 18650 rechargeable Li-on battery, the true performance of this product may vary according to different working environments and actual batteries used.

↑ WARNING





IN WARRANTY

The Magicshine lighting system is warrantied for 24 months from the date of purchase.

If you register the lighting system on the Magicshine website you will receive a bonus 6 month warranty.

Battery packs and AC adapters have a 6 month warranty, however, there is no bonus warranty available.

The warranty is limited to defects in material and workmanship on the lighting system itself, the battery pack and the AC adapter.

The warranty is only valid if the affected parts have not been tampered with and there is no intentional damage. Please keep your proof of purchase in a safe place. Proof of purchase must be presented in the event of any claim. Please contact the specialist retailer from whom you purchased the device for complaint or warranty claim.

Alternatively, you can send your complaint or claim directly to Magicshine at

Tel: (+86) 755-295 536 69 Fax: (+86)755-275 897 77

E-mail: support@magicshine.com (order from Magicshine.com online store)

service@magicshine.com (order from other sales channels)

In the event of a justified warranty claim and delivery of a replacement device, you will only be entitled to a model available when replacing. The manufacturer retains the right to make technical modifications.











1. Size: 132(L)x25(T)x27(Head) mm

2. N.W: 101g







